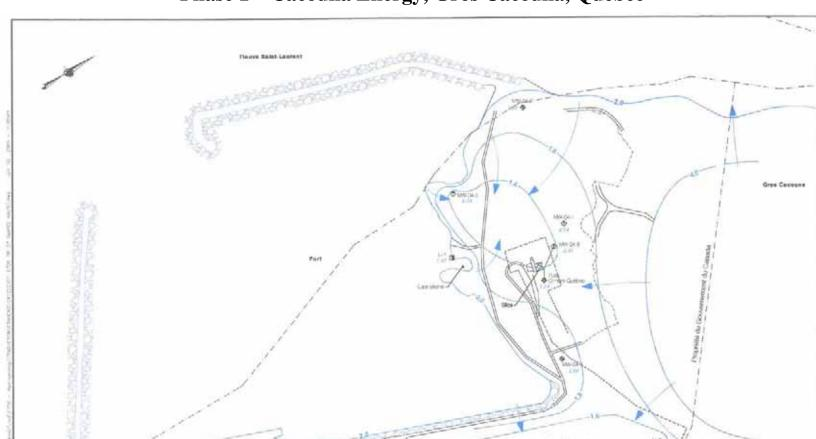
## APPENDIX 7 REFERENCE MATERIAL



Phase 1 – Cacouna Energy, Gros Cacouna, Quebec

FIGURE 7-1: Drainage Patterns and observation well water levels – High Tide (Golder and Associates)



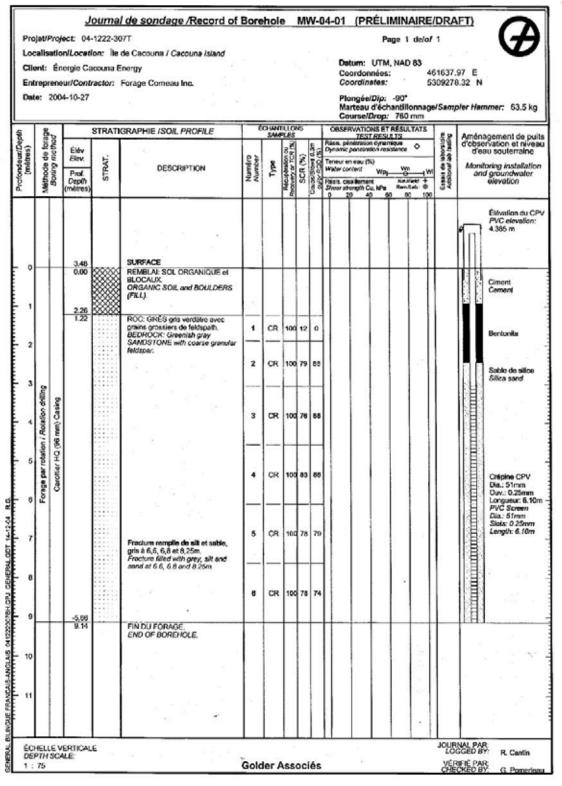
Fleave Saint-Leavest Seesin Ovest PROJET GNU

Phase 1 – Cacouna Energy, Gros Cacouna, Quebec

FIGURE 7-2: Drainage Patterns and observation well water levels – Low Tide (Golder and Associates, 2005)



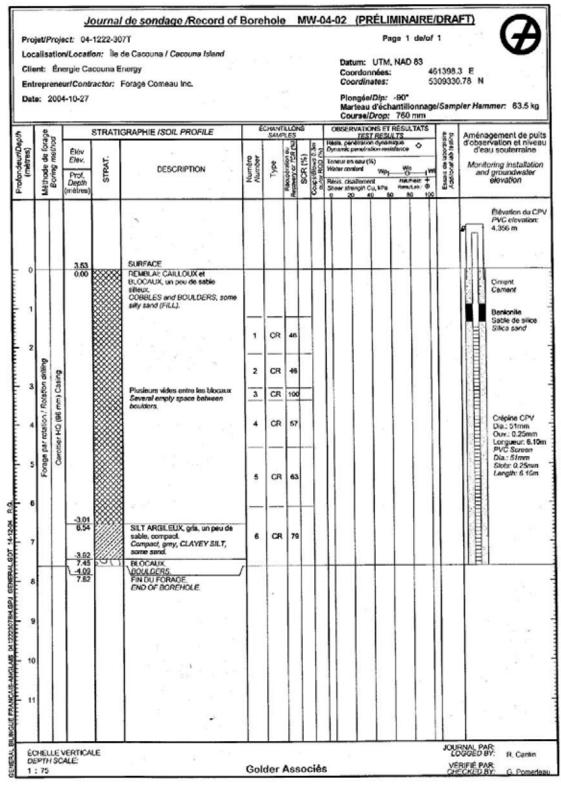
Phase 1 – Cacouna Energy, Gros Cacouna, Quebec



Monitoring Well Log MW-05-01 (Golder and Assoc., 2005)



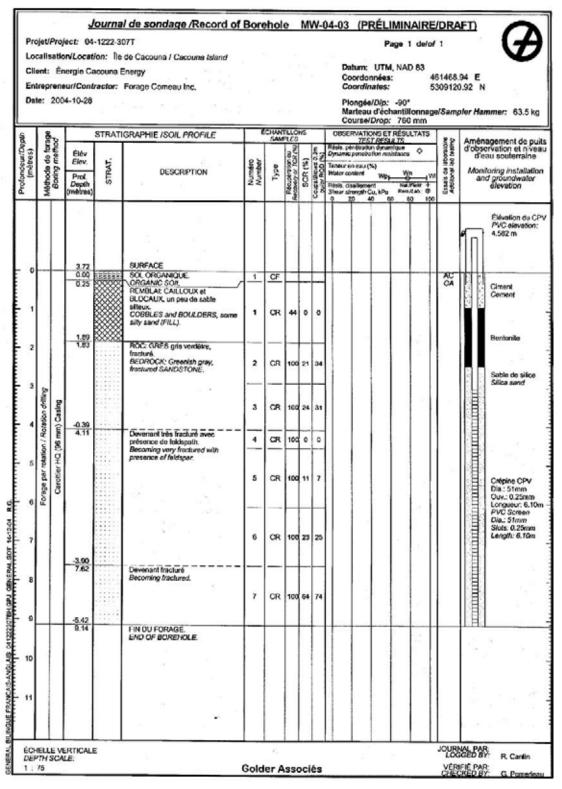
Phase 1 – Cacouna Energy, Gros Cacouna, Quebec



Monitoring Well Log MW-05-02 (Golder and Assoc., 2005)



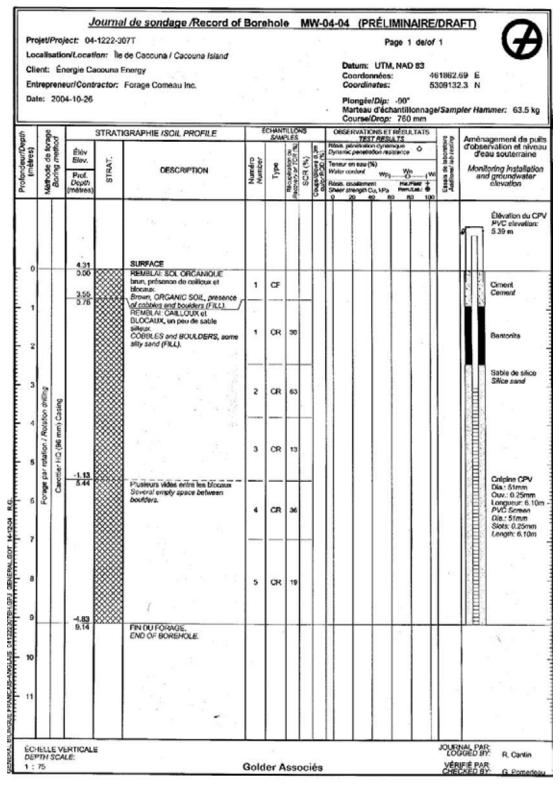
Phase 1 – Cacouna Energy, Gros Cacouna, Quebec



Monitoring Well Log MW-05-03 (Golder and Assoc., 2005)



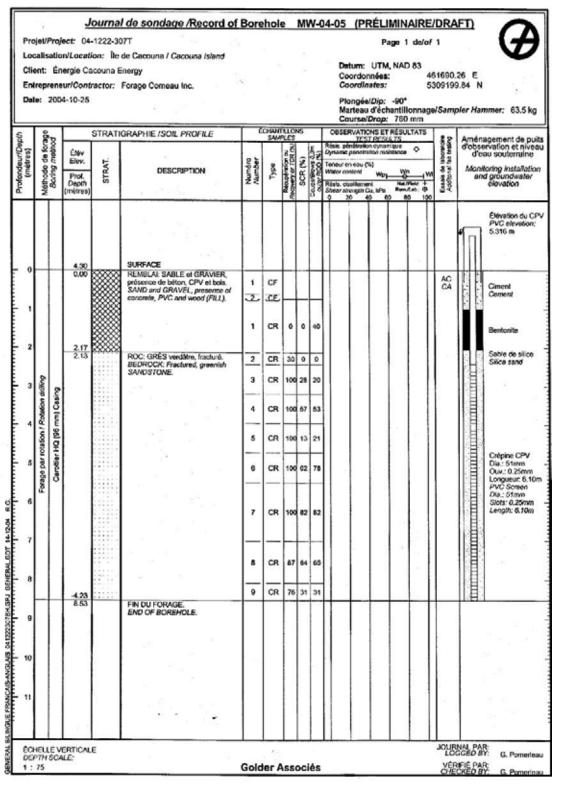
Phase 1 – Cacouna Energy, Gros Cacouna, Quebec



Monitoring Well Log MW-05-04 (Golder and Assoc., 2005)



Phase 1 – Cacouna Energy, Gros Cacouna, Quebec



Monitoring Well Log MW-05-05 (Golder and Assoc., 2005)

